COMMODITY OUTLOOK: CYCLICAL PRESSURES VS STRUCTURAL STRENGTHS

Nitesh Shah - Head of Commodities and Macroeconomic Research, WisdomTree Europe 13 Mar 2023

Commodities have been enjoying a strong revival in recent years, with broad commodities returning 27% in 2021 and 15% in 2022 (Figure 1). A combination of fiscal and monetary support in the early phases of the COVID-19 pandemic helped to soften the damage to demand from one of the deepest economic shocks in modern times. As COVID-19 restrictions lifted, commodity demand bounced back strongly.

In 2022, the Ukrainian invasion presented a supply shock, restricting energy and agricultural product supplies and further supporting commodity prices. Whilst many developed world central banks tightened monetary policy in the first half of 2022, inflationary pressures became the most extreme since 1981.

Commodities proved again to be one of the best asset classes to hedge this extreme inflation. After arguably falling behind the curve, developed world central banks sought to get ahead and became the most hawkish since the early 1980s. Commodities emerged as a refuge in the storm.

Year											
	2013	2014	2015	2016	2017	2018	2019	2020	2021	2022	10 Yrs
	Equities	Real Estate	Cosh	Commodifies	Equifies	Cash	Equifies	Equities	Commodifies	Commodities	Equities
	20.3%	15.9%	0.2%	12.4%	21.6%	1,7%	24.0%	14.3%	27.3%	14.7%	5.9%
			•								
	Real Estate	Bonds	Real Estate	Equities	Real Estate	5 on ds	Real Estate	Bonds	Real Bitate	C ash	Real Estate
	4,4%	5.6%	0.1%	5.6%	11.4%	- 2.4%	23.1%	10.3%	27.2%	1.7%	3.9%
	Cash	Equifies	Bonds	Real Brate	Bonds	Real Estate	Bonds	Commodifies	Equities	Bquifies	Cash
	0.2%	2.1%	-2.8ħ	5.0%	10.3%	-4.7%	13,675	2.3%	16.8%	- 19.8%	0.8%
	50105	C ash	Equities	80nds	Commodities	Commodities	Commodifies	Cash	Cash	Bond s	Commoditie
	-4,0%	0.2%	-4,3%	3.6%	6.3%	-9.0%	7.7%	0.5%	0.1%	- 21.0%	0.7%
	Commodities	Commodifies	Commodities	Cash 0.5%	C ash	Equities	Cash	Real Estate	Bonds -3.5%	Real Estate	Sonds 0.576

Figure 1: Asset performance over the past decade

Source: WisdomTree, Bloomberg, data until 31/12/2022. All returns are in USD; 10 Yrs returns are annualised from 31/12/2012 to 31/12/2022. Data: Equity – MSCI World, Bond – Bloomberg Barclays Agg Sovereign TR Unhedged, Real Estate – EPRA/NAREIT Global, Commodity – Optimized Roll Commodity Total Return Index, Cash – US three-month tbill.

Historical performance is not an indication of future performance and any investments may go down in value.



Cyclical headwinds have emerged

Commodities, often seen as a late-cycle asset performer, struggled in late-2022. Energy prices, which had been propelling the asset class, declined by Q3 2022, joining metals, which had been weak since Q1 2022. Economic deceleration resulting from monetary tightening in developed nations weighed on the asset class. Composite lead indicators (CLIs)-designed to provide early signals of turning points in business cycles-turned decisively even before 2022 started (Figure 2). Commodity performance peaked later in 2022. CLIs are still declining, indicating the cyclical headwinds faced by commodities are still present.

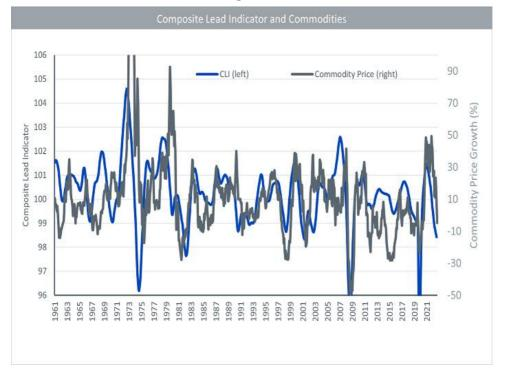


Figure 2

Source: WisdomTree, Bloomberg, OECD, June 1961 to February 2023. Commodity price based on Bloomberg Commodity Total Returns Index. The composite leading indicator (CLI) is designed to provide early signals of turning points in business cycles showing fluctuation of the economic activity around its long-term potential level. CLIs show short-term economic movements in qualitative rather than quantitative terms. CLI is amplitude-adjusted; long-term average = 100.

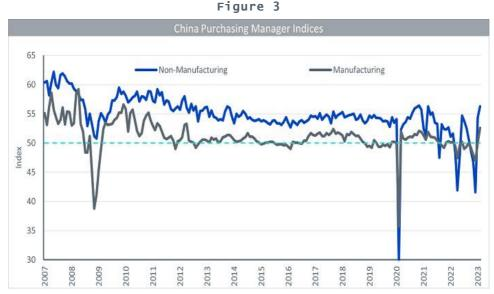
Historical performance is not an indication of future performance and any investments may go down in value.

China reopening to counter economic headwinds elsewhere

The global economic rebound experienced in 2021 and 2022, and the accompanying commodity rally, occurred largely without China's contribution. Chinese policy makers pursuing a zero-COVID policy up until November 2022 hamstrung their economy, and growth was disappointing. Although Chinese exports remained relatively strong due to international demand for Chinese goods, constant supply disruptions restrained export volumes during the zero-COVID period.



Now that China has abandoned its zero-COVID policies, domestic economic activity is picking up strongly. In fact, the January and February prints of Purchasing Manager Indices (PMIs) in 2023 look encouraging (Figure 3). Both manufacturing and non-manufacturing PMIs rose clearly above 50 (the demarcation between growth and contraction). The February figure (released on 01/03/2023) showed manufacturing PMIs hitting levels not seen since 2012, underscoring that the domestically driven recovery is reaching industry as well as services (manufacturing is more commodity-intense than services, so that is arguably the most important of two indicators).





Historical performance is not an indication of future performance and any investments may go down in value.

What about the commodity supercycle?

We believe commodities should see long-term structural support from an energy transition and an infrastructure spending rebound. Furthermore, these catalysts could drive another supercycle in commodities. Supercycles coincide with periods of industrialisation and urbanisation when the supply of commodities failed to keep up with the growth in demand. The last supercycle occurred after China joined the World Trade Organization in 2001, which turbocharged development as barriers to commerce were removed. After two strong years of commodity market performance (2021 and 2022), could we be on the cusp of another supercycle? We believe there are some strong structural underpinnings but, for now, business cycle dynamics (including a rising risk of recession) could dominate price behaviour in the short term.

Energy transition

In a scenario where net zero emissions are targeted by 2050 in order to limit temperature increases to 1.5 degrees Celsius above pre-industrial levels, we should see a significant rise in demand for metals. Metals are critical for the manufacture of batteries, electrification of power energy consumption, electrolysers, heat pumps, and other technologies needed for the energy transition. International Energy Agency data indicates that, in a net zero emissions scenario, supplies of critical materials are



going to be woefully short of demand, both in terms of mining and material production (Figure 4).

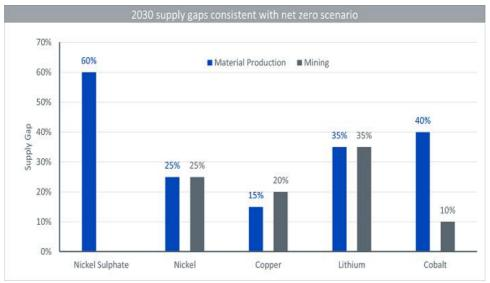


Figure 4

Source: WisdomTree, International Energy Agency, Energy Technology Perspectives 2023.

Forecasts are not an indicator of future performance and any investments are subject to risks and uncertainties

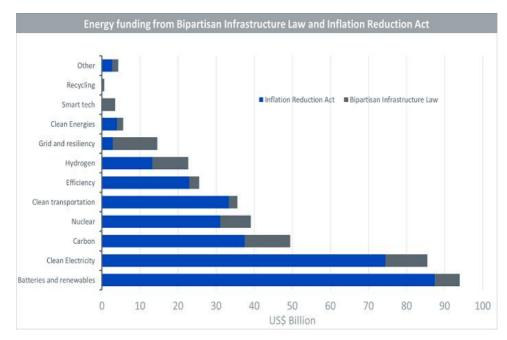
Infrastructure rebound

In the US, three Acts with partially overlapping priorities - the Bipartisan Infrastructure Bill (2021), the CHIPS and Science Act (August 2022), and the Inflation Reduction Act of 2022 (IRA, August 2022) - have a combined budget of close to US\$2 trillion in federal spending and the infrastructure intensive projects are only just starting.

Just looking at the energy funding from the Bipartisan Infrastructure Bill and the Inflation Reduction Act, a total of US\$370 billion is earmarked to be spent over the next 5 to 10 years, primarily to facilitate the clean energy transition (Figure 5). The IRA encourages the procurement of critical supplies domestically. In order to meet the supply chain requirements, we expect large infrastructure spending on mineral extraction, processing and manufacturing.

Figure 5





Source: McKinsey: 'The Inflation Reduction Act: Here's what's in it', October 2022.

Historical performance is not an indication of future performance and any investments may go down in value

The European Union's REPowerEU plan-designed to wean the economic bloc off Russian hydrocarbon dependency-will also require a large spend on energy infrastructure. The EU is already building liquified natural gas capacity at breakneck speed, aiming to expand capacity by one-third by 2024.¹ The EU estimates that delivering the REPowerEU objectives will require an additional investment of €210 billion between 2022 and 2027.

The green industrial 'arms race' takes off

After decades of underspending for the climate policy goals governments have signed up to, we may be witnessing a tipping point. Some of the protective features of IRA (regional sourcing requirements) may propel tit-for-tat policies that drive local sourcing elsewhere. Many nations recognising China's dominance in critical materials had already been designing policies to mitigate the risk of overreliance on the country. This process is likely to drive an upsurge in ex-China green infrastructure spending globally.

Conclusions

After several years of commodity market outperformance, the asset class is already experiencing cyclical headwinds. However, a China reopening is likely to mitigate some of these pressures, and we are seeing tentative evidence of China's economy rebounding. Commodities are likely to be underpinned by global policy support for an energy transition. Whilst general infrastructure spending may also face cyclical headwinds this year, green infrastructure spending is likely to lead to a new 'arms race' as countries compete to support their industries and maintain energy/resource security.

Sources

1 https://www.eia.gov/todayinenergy/detail.php?id=54780



Related blogs

- + Broad commodities: an often-overlooked source of diversification
- + Commodities are more than just an inflation hedge

Related products

- + <u>WisdomTree Enhanced Commodity UCITS ETF USD Acc (WCOA/WCOB)</u>
- + <u>WisdomTree Broad Commodities UCITS ETF USD Acc (PCOM)</u>
- + <u>WisdomTree Industrial Metals (AIGI/INDU)</u>
- + <u>WisdomTree Energy Transition Metals (WENT)</u>
- + <u>WisdomTree Broad Commodities (AIGC/AGCP)</u>
- + <u>WisdomTree Enhanced Commodity ex-Agriculture UCITS ETF EUR Hedged Acc (EXAG)</u>
- + <u>WisdomTree Enhanced Commodity ex-Agriculture UCITS ETF USD Acc (WXAG)</u>

View the online version of this article <u>here</u>.



Important Information

Marketing communications issued in the European Economic Area ("EEA"): This document has been issued and approved by WisdomTree Ireland Limited, which is authorised and regulated by the Central Bank of Ireland.

Marketing communications issued in jurisdictions outside of the EEA: This document has been issued and approved by WisdomTree UK Limited, which is authorised and regulated by the United Kingdom Financial Conduct Authority.

WisdomTree Ireland Limited and WisdomTree UK Limited are each referred to as "WisdomTree" (as applicable). Our Conflicts of Interest Policy and Inventory are available on request.

For professional clients only. The information contained in this document is for your general information only and is neither an offer for sale nor a solicitation of an offer to buy securities or shares. This document should not be used as the basis for any investment decision. Investments may go up or down in value and you may lose some or all of the amount invested. Past performance is not necessarily a guide to future performance. Any decision to invest should be based on the information contained in the appropriate prospectus and after seeking independent investment, tax and legal advice.

The application of regulations and tax laws can often lead to a number of different interpretations. Any views or opinions expressed in this communication represent the views of WisdomTree and should not be construed as regulatory, tax or legal advice. WisdomTree makes no warranty or representation as to the accuracy of any of the views or opinions expressed in this communication. Any decision to invest should be based on the information contained in the appropriate prospectus and after seeking independent investment, tax and legal advice.

This document is not, and under no circumstances is to be construed as, an advertisement or any other step in furtherance of a public offering of shares or securities in the United States or any province or territory thereof. Neither this document nor any copy hereof should be taken, transmitted or distributed (directly or indirectly) into the United States.

Although WisdomTree endeavours to ensure the accuracy of the content in this document, WisdomTree does not warrant or guarantee its accuracy or correctness. Where WisdomTree has expressed its own opinions related to product or market activity, these views may change. Neither WisdomTree, nor any affiliate, nor any of their respective officers, directors, partners, or employees accepts any liability whatsoever for any direct or consequential loss arising from any use of this document or its contents.

